PRODUCT INFORMATION PACKET



Model No: TCE1P13A5111GAA001 Catalog No: TCE1P13A5111GAA001

TerraMAX® Increased Safety Motors Ex eb, Totally Enclosed Fan Cooled, 1.5 HP, 3 Ph, 50 Hz, 400 V,

947 RPM, 90L Frame



Regal and Marathon are trademarks of Regal Rexnord Corporation or one of its affiliated companies.

©2022 Regal Rexnord Corporation, All Rights Reserved. MC017097E





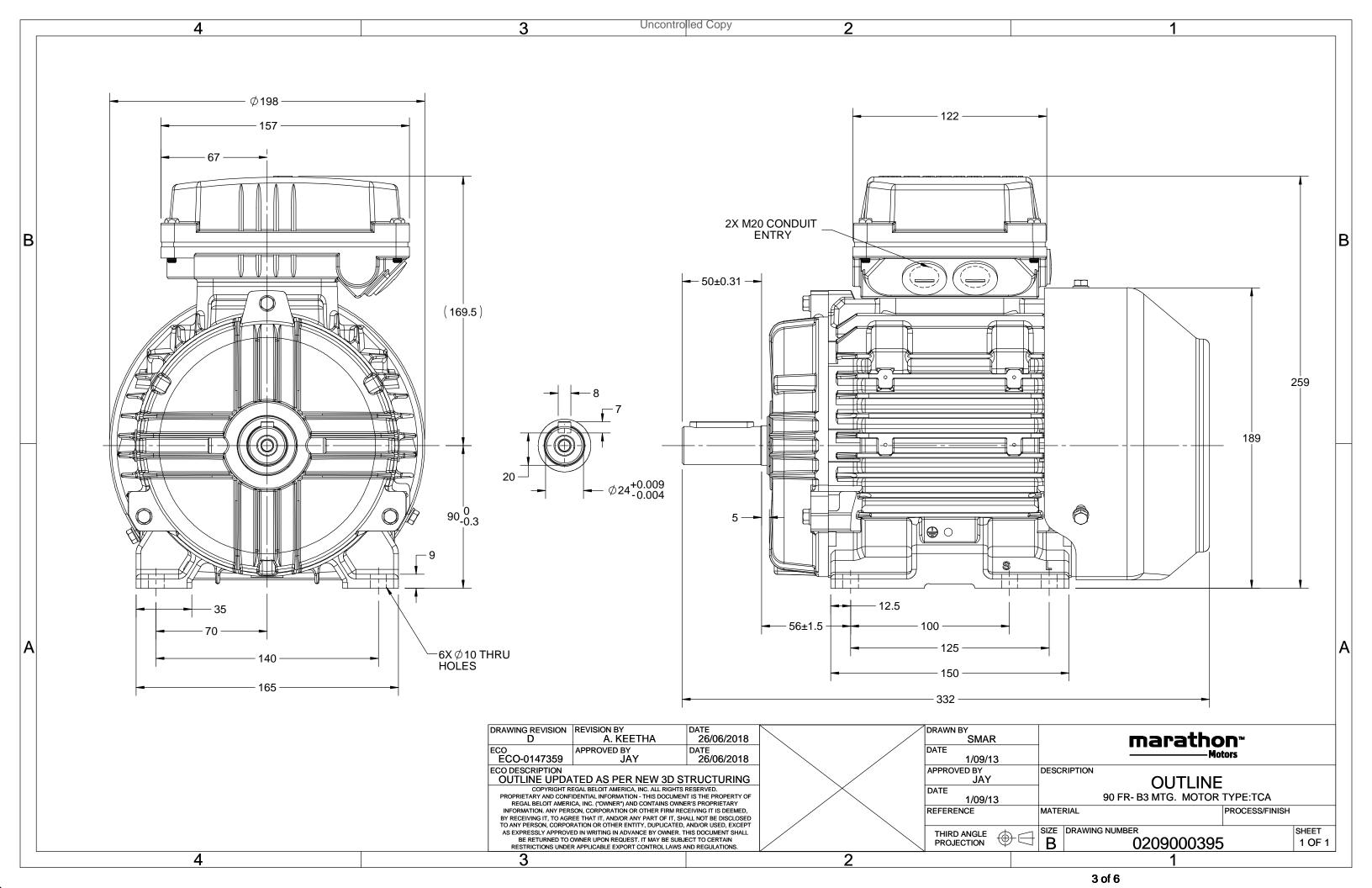
Nameplate Specifications

Output HP	1.50 Hp	Output KW	1.1 kW	
Frequency	50 Hz	Voltage	400 V	
Current	3.0 A	Speed	947 rpm	
Service Factor	1	Phase	3	
Efficiency	81 %	Power Factor	0.6	
Duty	S1	Insulation Class	F	
Frame	90L	Enclosure	Totally Enclosed Fan Cooled	
Thermal Protection	No Protection	Ambient Temperature	40 °C	
Thermal Protection Drive End Bearing Size	No Protection 6205	Ambient Temperature Opp Drive End Bearing Size	40 °C 6205	
		·		
Drive End Bearing Size	6205	Opp Drive End Bearing Size	6205	

Technical Specifications

Electrical Type	Squirrel Cage	Starting Method	Direct On Line
Poles	6	Rotation	Bi-Directional
Mounting	В3	Motor Orientation	Horizontal
Drive End Bearing	2z-C3	Opp Drive End Bearing	2z-C3
Frame Material	Cast Iron	Shaft Type	Keyed
Overall Length	332 mm	Frame Length	152 mm
Shaft Diameter	24.000 mm	Shaft Extension	50 mm
Assembly/Box Mounting	Тор		
Connection Drawing	8442000085	Outline Drawing	0209000395

This is an uncontrolled document once printed or downloaded and is subject to change without notice. Date Created:12/02/2022



COPYRIGHT REGAL BELOIT AMERICA, INC. ALL RUSTING FRENCHED COPY PROPRIETARY AND CONFIDENTIAL INFORMATION - THIS DOCUMENT IS THE PROPERTY OF REGAL BELOIT AMERICA, INC. ("OWNER") AND CONTAINS OWNER'S PROPRIETARY INFORMATION. ANY PERSON, CORPORATION OR OTHER FIRM RECEIVING IT IS DEEMED, BY RECEIVING IT, TO AGREE THAT IT, AND/OR ANY PART OF IT, SHALL NOT BE DISCLOSED TO ANY PERSON, CORPORATION OR OTHER ENTITY, DUPLICATED, AND/OR USED, EXCEPT AS EXPRESSLY APPROVED IN WRITING IN ADVANCE BY OWNER. THIS DOCUMENT SHALL BE RETURNED TO OWNER UPON REQUEST. IT MAY BE SUBJECT TO CERTAIN RESTRICTIONS UNDER APPLICABLE EXPORT CONTROL LAWS AND REGULATIONS.

DRAWING REVISION	REVISION BY	DATE
Α	SN	13/01/2017
ECO	APPROVED BY	DATE
ECO-0116390	SBD	13/01/2017
ECO DESCRIPTION		

NEW DRAWING RELEASE

GEOMENTRIC TOLERANCE						
	>0~6	±0.1				
LINEAR DIM	>6~30	±0.2				
	>30~120	±0.3				



NOTES:

- 1.
- 2.
- PRESSURE-SENSITIVE ADHESIVE COATED PAPER ON THE BACK OF SELF-ADHESIVE. AT THE END OF YELLOW, WORDS, SYMBOLS, LETTERS ARE BLACK, BORDER IS BLACK. THE TOLERANCE OF THE LINEAR SIZE OF THE TOLERANCE WITHOUT THE TOLERANCE 3. BY THE TABLE.

8WD.442.2017







Model No. TCE1P13A5111GAA001

U	Δ/Υ	f	Р	Р	Ţ	n	Т	IE	%	EFF a	t load	ł	PF	at lo	ad	I _A /I _N	T _A /T _N	T_K/T_N
(V)	Conn	[Hz]	[kW]	[hp]	[A]	[RPM]	[Nm]	Class	5/4FL	FL	3/4FL	1/2FL	FL	3/4FL	1/2FL	[pu]	[pu]	[pu]
400	Υ	50	1.1	1.5	3.0	947	11.28	IE3	-	81	81	76.3	0.65	0.53	0.38	5.2	3.4	3.4

Motor type	TCE		Degree of protection	IP 55	
Enclosure	TEFC		Mounting type	IM B3	
Frame Material	Cast Iron		Cooling method	IC 411	
Frame size	90L		Motor weight - approx.	31	kg
Duty	S1		Gross weight - approx.	32	kg
Voltage variation *	± 10%		Motor inertia	0.0054	kgm ²
Frequency variation *	± 5%		Load inertia	Customer to Provide	
Combined variation *	10%		Vibration level	1.6	mm/s
Design	N		Noise level (1meter distance from mot	or) 51	dB(A)
Service factor	1.0		No. of starts hot/cold/Equally spread	2/3/4	
Insulation class	F		Starting method	DOL	
Ambient temperature	-15 to +40	°C	Type of coupling	Direct	
Temperature rise (by resistance)	70 [Class B]	K	tE time	25	S
Altitude above sea level	1000	meter	Direction of rotation	Bi-directional	
Hazardous area classification	Ex eb		Standard rotation	Clockwise form DE	
Zone classification	Zone 2		Paint shade	RAL 7016	
Gas group	IIC		Accessories		
Temperature class	T3		Accessory - 1	PTC 150°C	
Rotor type	Aluminum Die cast		Accessory - 2	-	
Bearing type	Anti-friction ball		Accessory - 3	-	
DE / NDE bearing	6205-2Z / 6205-2Z		Terminal box position	TOP	
Lubrication method	Greased for life		Maximum cable size/conduit size 1	R x 3C x 10mm ² /2 x M20 x 1.5	
Type of grease	NA		Auxiliary terminal box	NA	

 I_A/I_N - Locked Rotor Current / Rated Current

 T_A/T_N - Locked Rotor Torque / Rated Torque

 $T_{\rm K}/T_{\rm N}$ - Breakdown Torque / Rated Torque

NOTE

ATEX/IEC Ex certified as per IEC/EN 60079-0; IEC/EN 60079-7

All performance values at rated voltage and frequency.

All performance parameters are subjected to standard tolerance as per IEC 60034-1 $\,$

Technical data are subject to change. There may be slight variations between calculated values in this datasheet and the motor nameplate figures.

Efficiency	Europe	China	India	Aus/Nz	Brazil	Global IEC
Standards	IEC:60034-30-1		-	-	-	IEC:60034-30-1

^{*} Voltage, Frequency and combined variation are as per IEC60034-1





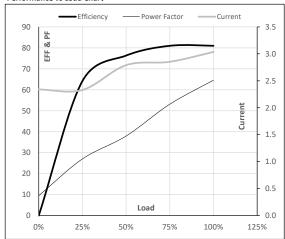
Model No. TCE1P13A5111GAA001

Enclosure	U	Δ/Υ	f	Р	Р	I	n	Т	Т	IE	Amb	Duty	Elevation	Inertia	Weight
	(V)	Conn	[Hz]	[kW]	[hp]	[A]	[RPM]	[kgm]	[Nm]	Class	[°C]		[m]	[kg-m ²]	[kg]
TEFC	400	Υ	50	1.1	1	3.0	947	1.15	11.28	IE3	40	S1	1000	0.0054	31

Motor Load Data

Load Point		NL	1/4FL	1/2FL	3/4FL	FL	5/4FL
Current	Α	2.3	2.3	2.8	2.9	3.0	
Torque	Nm	0.0	3.7	7.4	11.3	11.3	
Speed	r/min	1000	987	975	961	947	
Efficiency	%	0.0	64.2	76.3	81.0	81.0	
Power Factor	%	9.5	27.0	38.0	53.1	64.6	

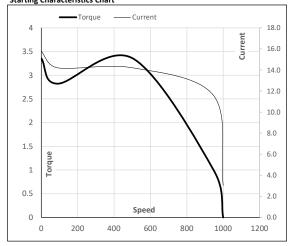
Performance vs Load Chart



Motor Speed Torque Data

Load Point		LR	P-Up	BD	Rated	NL	
Speed	r/min	0	91	503	947	1000	
Current	Α	15.8	14.2	11.6	3.0	2.3	
Torque	pu	3.4	2.8	3.4	1	0	

Starting Characteristics Chart



NOTE Refer data sheet for applicable standard and tolerances on performance parameters

Issued By Issued Date

DEGAL