# PRODUCT INFORMATION PACKET



Model No: TCE0754A2111GAA001 Catalog No: TCE0754A2111GAA001

TerraMAX® Increased Safety Motors Ex eb, Totally Enclosed Fan Cooled, 100 HP, 3 Ph, 50 Hz, 400 V,

743 RPM, 315M Frame



Regal and Marathon are trademarks of Regal Rexnord Corporation or one of its affiliated companies.

©2022 Regal Rexnord Corporation, All Rights Reserved. MC017097E





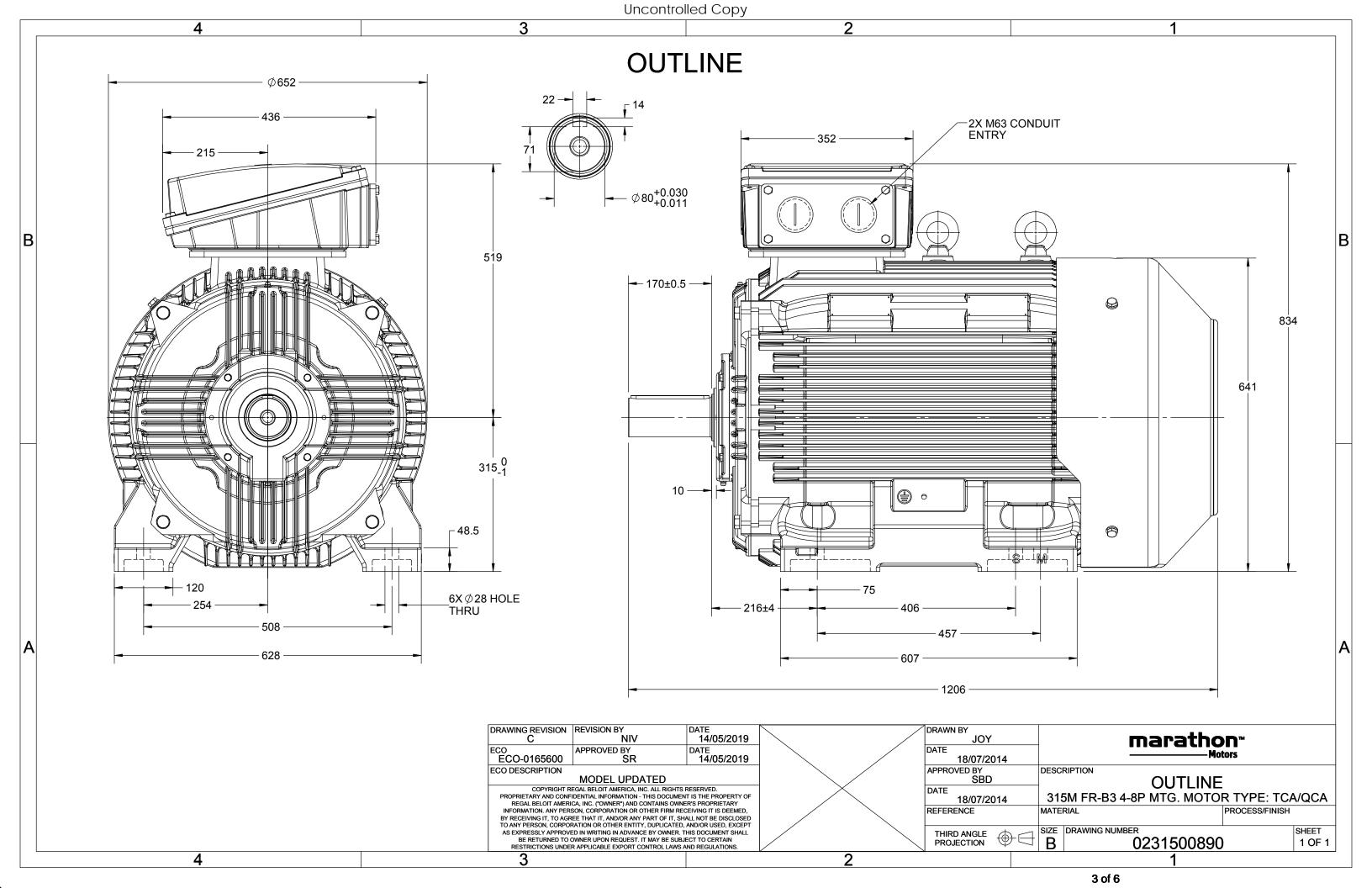
# Nameplate Specifications

Output HP	100 Hp	Output KW	75.0 kW
Frequency	50 Hz	Voltage	400 V
Current	159.4 A	Speed	743 rpm
Service Factor	1	Phase	3
Efficiency	93.1 %	Power Factor	0.7
Duty	S1	Insulation Class	F
Frame	315M	Enclosure	Totally Enclosed Fan Cooled
Thermal Protection	No Protection	Ambient Temperature	40 °C
Drive End Bearing Size	6319	Opp Drive End Bearing Size	6319
UL	No	CSA	No
CE	Yes	IP Code	IP55

# **Technical Specifications**

Electrical Type	Squirrel Cage	Starting Method	Direct On Line	
Poles	8	Rotation	Bi-Directional	
Mounting	В3	Motor Orientation	Horizontal	
Drive End Bearing	2z-C3	Opp Drive End Bearing	2z-C3	
Frame Material	Cast Iron	Shaft Type	Keyed	
Overall Length	1176 mm	Frame Length	729 mm	
Shaft Diameter	58.000 mm	Shaft Extension	140 mm	
Assembly/Box Mounting	Тор			
Connection Drawing	8442000085	Outline Drawing	0231500890	

This is an uncontrolled document once printed or downloaded and is subject to change without notice. Date Created:12/02/2022



COPYRIGHT REGAL BELOIT AMERICA, INC. ALL RUSTING FRENCHED COPY PROPRIETARY AND CONFIDENTIAL INFORMATION - THIS DOCUMENT IS THE PROPERTY OF REGAL BELOIT AMERICA, INC. ("OWNER") AND CONTAINS OWNER'S PROPRIETARY INFORMATION. ANY PERSON, CORPORATION OR OTHER FIRM RECEIVING IT IS DEEMED, BY RECEIVING IT, TO AGREE THAT IT, AND/OR ANY PART OF IT, SHALL NOT BE DISCLOSED TO ANY PERSON, CORPORATION OR OTHER ENTITY, DUPLICATED, AND/OR USED, EXCEPT AS EXPRESSLY APPROVED IN WRITING IN ADVANCE BY OWNER. THIS DOCUMENT SHALL BE RETURNED TO OWNER UPON REQUEST. IT MAY BE SUBJECT TO CERTAIN RESTRICTIONS UNDER APPLICABLE EXPORT CONTROL LAWS AND REGULATIONS.

DRAWING REVISION	REVISION BY	DATE
Α	SN	13/01/2017
ECO	APPROVED BY	DATE
ECO-0116390	SBD	13/01/2017
ECO DESCRIPTION		

### **NEW DRAWING RELEASE**

GEOMENTRIC TOLERANCE								
	>0~6	±0.1						
LINEAR DIM	>6~30	±0.2						
	>30~120	±0.3						



### NOTES:

- 1.
- 2.
- PRESSURE-SENSITIVE ADHESIVE COATED PAPER ON THE BACK OF SELF-ADHESIVE. AT THE END OF YELLOW, WORDS, SYMBOLS, LETTERS ARE BLACK, BORDER IS BLACK. THE TOLERANCE OF THE LINEAR SIZE OF THE TOLERANCE WITHOUT THE TOLERANCE 3. BY THE TABLE.

8WD.442.2017







#### Model No. TCE0754A2111GAA001

U	Δ/Υ	f	Р	Р	I	n	T	IE	9	6 EFF a	t load	b	PF	at lo	ad	I <sub>A</sub> /I <sub>N</sub>	T <sub>A</sub> /T <sub>N</sub>	T <sub>K</sub> /T <sub>N</sub>
(V)	Conn	[Hz]	[kW]	[hp]	[A]	[RPM]	[Nm]	Class	5/4FL	FL	3/4FL	1/2FL	FL	3/4FL	1/2FL	[pu]	[pu]	[pu]
400	Δ	50	75	100.0	159.4	743	959.68	IE3	-	93.1	93.1	92.1	0.73	0.67	0.55	4.8	1.9	2.0

Motor type	TCE		Degree of protection	IP 55	
Enclosure	TEFC		Mounting type	IM B3	
Frame Material	Cast Iron		Cooling method	IC 411	
Frame size	315M		Motor weight - approx.	899	kg
Duty	S1		Gross weight - approx.	944	kg
Voltage variation *	± 10%		Motor inertia	4.8296	kgm²
Frequency variation *	± 5%		Load inertia	Customer to Provide	
Combined variation *	10%		Vibration level	2.8	mm/s
Design	N		Noise level ( 1meter distance from motor	or) 64	dB(A)
Service factor	1.0		No. of starts hot/cold/Equally spread	2/3/4	
Insulation class	F		Starting method	DOL	
Ambient temperature	-15 to +40	°C	Type of coupling	Direct	
Temperature rise (by resist	tance) 70 [ Class B ]	K	tE time	20	S
Altitude above sea level	1000	meter	Direction of rotation	Bi-directional	
Hazardous area classificati	on Ex eb		Standard rotation	Clockwise form DE	
Zone classification	Zone 1		Paint shade	RAL 7016	
Gas group	IIC		Accessories		
Temperature class	Т3		Accessory - 1	PTC 150°C	
Rotor type	Aluminum die cast		Accessory - 2	-	
Bearing type	Anti-friction ball bearing		Accessory - 3	-	
DE / NDE bearing	6319 C3 / 6319 C3		Terminal box position	TOP	
Lubrication method	Regreasable		Maximum cable size/conduit size 1R	x 3C x 240mm²/2 x M63 x 1.5	
Type of grease	Shell Gadus S5 V100 or Equivalent		Auxiliary terminal box	NA	

 $I_A/I_N$  - Locked Rotor Current / Rated Current

 $T_A/T_N$  - Locked Rotor Torque / Rated Torque

 $T_{\rm K}/T_{\rm N}$  - Breakdown Torque / Rated Torque

#### NOTE

ATEX/IEC Ex certified as per IEC/EN 60079-0; IEC/EN 60079-7

All performance values at rated voltage and frequency.

All performance parameters are subjected to standard tolerance as per IEC 60034-1

Technical data are subject to change. There may be slight variations between calculated values in this datasheet and the motor nameplate figures.

Efficiency	Europe	China	India	Aus/Nz	Brazil	Global IEC
Standards	IEC:60034-30-1		-	-	-	IEC:60034-30-1

REGAL

<sup>\*</sup> Voltage, Frequency and combined variation are as per IEC60034-1





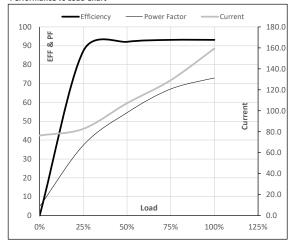
### Model No. TCE0754A2111GAA001

Enclosure	U	Δ/Υ	f	Р	Р	I	n	Т	T	IE	Amb	Duty	Elevation	Inertia	Weight
	(V)	Conn	[Hz]	[kW]	[hp]	[A]	[RPM]	[kgm]	[Nm]	Class	[°C]		[m]	[kg-m <sup>2</sup> ]	[kg]
TEFC	400	Δ	50	75	100	159.4	743	97.86	959.68	IE3	40	S1	1000	4.8296	899

#### **Motor Load Data**

Load Point		NL	1/4FL	1/2FL	3/4FL	FL	5/4FL
Current	Α	76.4	82.8	107.2	129.1	159.4	
Torque	Nm	0.0	322.9	647.3	973.2	959.7	
Speed	r/min	750	748	747	745	743	
Efficiency	%	0.0	87.3	92.1	93.1	93.1	
Power Factor	%	4.8	37.3	54.6	67.1	72.9	

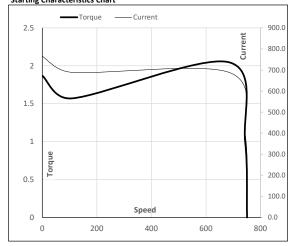
#### Performance vs Load Chart



#### Motor Speed Torque Data

Load Point		LR	P-Up	BD	Rated	NL	
Speed	r/min	0	107	684	743	750	
Current	Α	765.2	688.7	394.4	159.4	76.4	
Torque	pu	1.9	1.6	2.0	1	0	

# Starting Characteristics Chart



**NOTE** Refer data sheet for applicable standard and tolerances on performance parameters

Issued By Issued Date

DEGAL