# PRODUCT INFORMATION PACKET



Model No: TCE0373A2121GAA001 Catalog No: TCE0373A2121GAA001

TerraMAX® Increased Safety Motors Ex eb, Totally Enclosed Fan Cooled, 50 HP, 3 Ph, 50 Hz, 400 V,

987 RPM, 250M Frame



Regal and Marathon are trademarks of Regal Rexnord Corporation or one of its affiliated companies.

©2022 Regal Rexnord Corporation, All Rights Reserved. MC017097E





# Nameplate Specifications

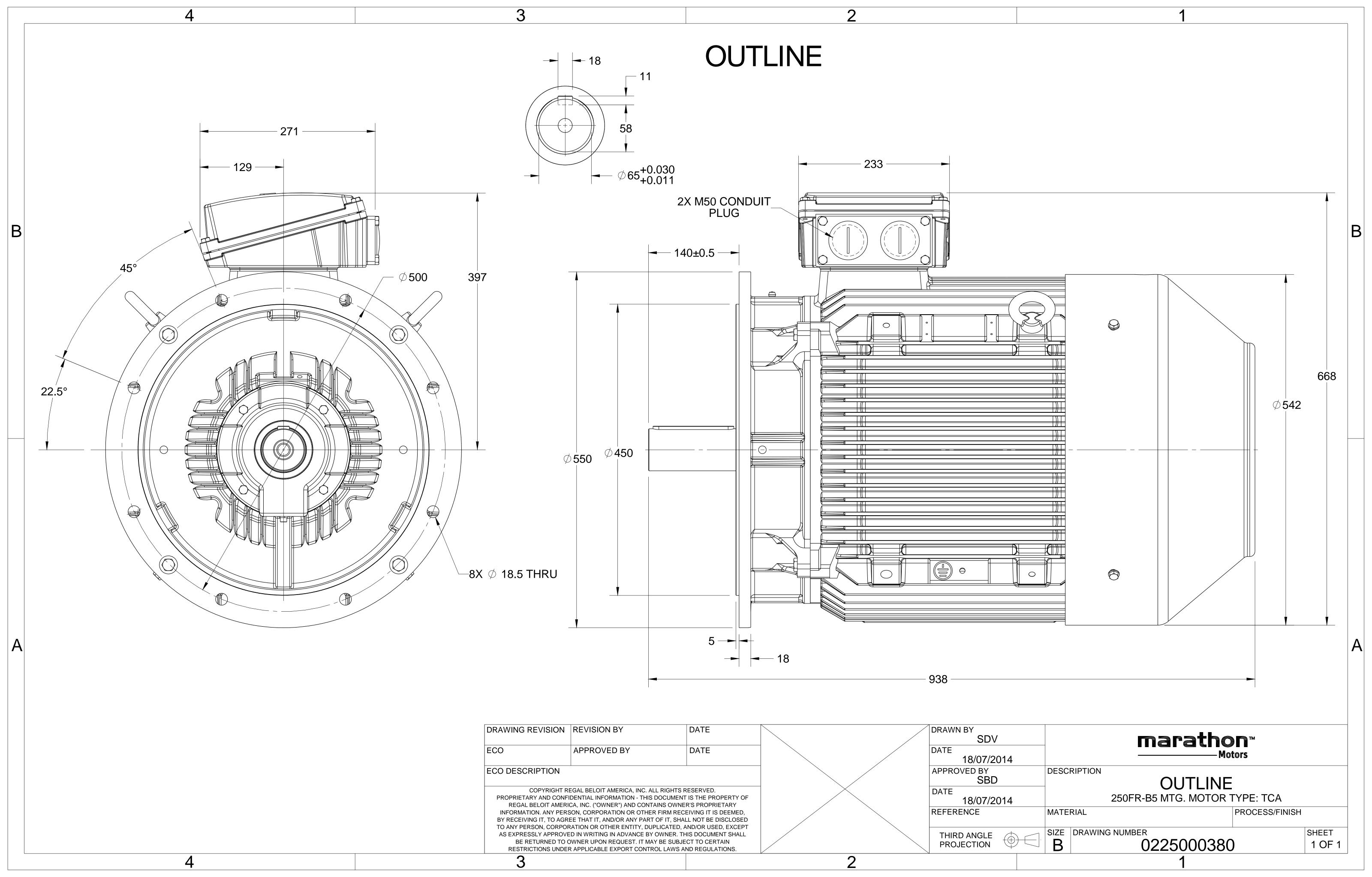
Output HP	50 Hp	Output KW	37.0 kW
Frequency	50 Hz	Voltage	400 V
Current	69.5 A	Speed	987 rpm
Service Factor	1	Phase	3
Efficiency	93.3 %	Power Factor	0.8
Duty	<b>S1</b>	Insulation Class	F
Frame	250M	Enclosure	Totally Enclosed Fan Cooled
Thermal Protection	No Protection	Ambient Temperature	40 °C
Drive End Bearing Size	6314	Opp Drive End Bearing Size	6314
Drive End Bearing Size  UL	6314 No	Opp Drive End Bearing Size CSA	6314 No
<del>-</del>		······································	

# **Technical Specifications**

Electrical Type	Squirrel Cage	Starting Method	Direct On Line
Poles	6	Rotation	Bi-Directional
Mounting	B5	Motor Orientation	Horizontal
Drive End Bearing	2z-C3	Opp Drive End Bearing	2z-C3
Frame Material	Cast Iron	Shaft Type	Keyed
Overall Length	938 mm	Frame Length	460 mm
Shaft Diameter	60.000 mm	Shaft Extension	140 mm
Assembly/Box Mounting	Тор		
Outline Drawing	0225000380	Connection Drawing	8442000085

This is an uncontrolled document once printed or downloaded and is subject to change without notice. Date Created:12/02/2022

Uncontrolled Copy



COPYRIGHT REGAL BELOIT AMERICA, INC. ALL RUSTING FRENCHED COPY PROPRIETARY AND CONFIDENTIAL INFORMATION - THIS DOCUMENT IS THE PROPERTY OF REGAL BELOIT AMERICA, INC. ("OWNER") AND CONTAINS OWNER'S PROPRIETARY INFORMATION. ANY PERSON, CORPORATION OR OTHER FIRM RECEIVING IT IS DEEMED, BY RECEIVING IT, TO AGREE THAT IT, AND/OR ANY PART OF IT, SHALL NOT BE DISCLOSED TO ANY PERSON, CORPORATION OR OTHER ENTITY, DUPLICATED, AND/OR USED, EXCEPT AS EXPRESSLY APPROVED IN WRITING IN ADVANCE BY OWNER. THIS DOCUMENT SHALL BE RETURNED TO OWNER UPON REQUEST. IT MAY BE SUBJECT TO CERTAIN RESTRICTIONS UNDER APPLICABLE EXPORT CONTROL LAWS AND REGULATIONS.

DRAWING REVISION	REVISION BY	DATE
Α	SN	13/01/2017
ECO	APPROVED BY	DATE
ECO-0116390	SBD	13/01/2017
ECO DESCRIPTION		

### **NEW DRAWING RELEASE**

GEOMENTRIC TOLERANCE							
	>0~6	±0.1					
LINEAR DIM	>6~30	±0.2					
	>30~120	±0.3					



# NOTES:

- 1.
- 2.
- PRESSURE-SENSITIVE ADHESIVE COATED PAPER ON THE BACK OF SELF-ADHESIVE. AT THE END OF YELLOW, WORDS, SYMBOLS, LETTERS ARE BLACK, BORDER IS BLACK. THE TOLERANCE OF THE LINEAR SIZE OF THE TOLERANCE WITHOUT THE TOLERANCE 3. BY THE TABLE.

8WD.442.2017







#### Model No. TCE0373A2121GAA001

U	Δ/Υ	f	Р	Р	I	n	T	IE	9	6 EFF at	t load	t	PF	at lo	ad	I <sub>A</sub> /I <sub>N</sub>	T <sub>A</sub> /T <sub>N</sub>	T <sub>K</sub> /T <sub>N</sub>
(V)	Conn	[Hz]	[kW]	[hp]	[A]	[RPM]	[Nm]	Class	5/4FL	FL	3/4FL	1/2FL	FL	3/4FL	1/2FL	[pu]	[pu]	[pu]
400	Δ	50	37	50.0	69.5	987	360.82	IE3	-	93.3	93.3	93.5	0.82	0.77	0.66	6.6	2.3	2.8

Motor type	TCE		Degree of protection	IP 55	
Enclosure	TEFC		Mounting type	IM B5	
Frame Material	Cast Iron		Cooling method	IC 411	
Frame size	250M		Motor weight - approx.	530	kg
Duty	S1		Gross weight - approx.	565	kg
Voltage variation *	± 10%		Motor inertia	1.9403	kgm²
Frequency variation *	± 5%		Load inertia	Customer to Provide	
Combined variation *	10%		Vibration level	2.2	mm/s
Design	N		Noise level ( 1meter distance from mot	or) 65	dB(A)
Service factor	1.0		No. of starts hot/cold/Equally spread	2/3/4	
Insulation class	F		Starting method	DOL	
Ambient temperature	-15 to +40	°C	Type of coupling	Direct	
Temperature rise (by resistar	nce) 70 [ Class B ]	K	tE time	20	S
Altitude above sea level	1000	meter	Direction of rotation	Bi-directional	
Hazardous area classification	Ex eb		Standard rotation	Clockwise form DE	
Zone classification	Zone 2		Paint shade	RAL 7016	
Gas group	IIC		Accessories		
Temperature class	Т3		Accessory - 1	PTC 150°C	
Rotor type	Aluminum Die cast		Accessory - 2	-	
Bearing type	Anti-friction ball		Accessory - 3	-	
DE / NDE bearing	6314 C3 / 6314 C3		Terminal box position	TOP	
Lubrication method	Regreasable		Maximum cable size/conduit size 1	R x 3C x 95mm <sup>2</sup> /2 x M50 x 1.5	
Type of grease	CHEVRON SRI-2 or Equivalent		Auxiliary terminal box	NA	

 $\rm I_A/\rm I_N$  - Locked Rotor Current / Rated Current

 $T_A/T_N$  - Locked Rotor Torque / Rated Torque

## $T_{\rm K}/T_{\rm N}$ - Breakdown Torque / Rated Torque

#### NOTE

ATEX/IEC Ex certified as per IEC/EN 60079-0; IEC/EN 60079-7

All performance values at rated voltage and frequency.

All performance parameters are subjected to standard tolerance as per IEC 60034-1

Technical data are subject to change. There may be slight variations between calculated values in this datasheet and the motor nameplate figures.

Efficiency	Europe	China	India	Aus/Nz	Brazil	Global IEC
Standards	IEC:60034-30-1		-	-	-	IEC:60034-30-1

REGAL

<sup>\*</sup> Voltage, Frequency and combined variation are as per IEC60034-1





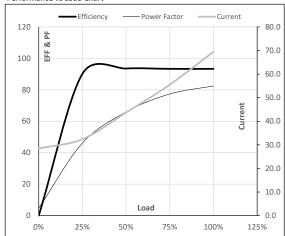
### Model No. TCE0373A2121GAA001

Enclosure	U	Δ/Υ	f	Р	Р	1	n	Т	T	IE	Amb	Duty	Elevation	Inertia	Weight
	(V)	Conn	[Hz]	[kW]	[hp]	[A]	[RPM]	[kgm]	[Nm]	Class	[°C]		[m]	[kg-m <sup>2</sup> ]	[kg]
TEFC	400	Δ	50	37	50	69.5	987	36.79	360.82	IE3	40	S1	1000	1.9403	530

#### **Motor Load Data**

Load Point		NL	1/4FL	1/2FL	3/4FL	FL	5/4FL
Current	Α	28.5	32.4	43.7	55.5	69.5	
Torque	Nm	0.0	121.1	242.9	365.6	360.8	
Speed	r/min	1000	997	994	990	987	
Efficiency	%	0.0	90.2	93.5	93.3	93.3	
Power Factor	%	4.7	46.1	65.9	77.3	82.4	

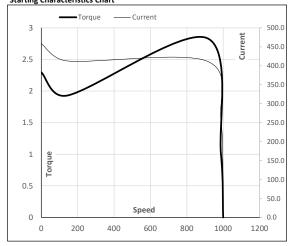
#### Performance vs Load Chart



#### Motor Speed Torque Data

Load Point		LR	P-Up	BD	Rated	NL	
Speed	r/min	0	143	908	987	1000	
Current	Α	458.5	412.6	254.5	69.5	28.5	
Torque	pu	2.3	1.9	2.8	1	0	

# Starting Characteristics Chart



NOTE Refer data sheet for applicable standard and tolerances on performance parameters

Issued By Issued Date

DEGAL