# PRODUCT INFORMATION PACKET



Model No: TCA3551A1141GAC010 Catalog No: TCA3551A1141GAC010

TerraMAX® Cast Iron Motor, 475 HP, 3 Ph, 50 Hz, 400 V, 3000 RPM, 355L Frame, TEFC





Regal and Marathon are trademarks of Regal Rexnord Corporation or one of its affiliated companies.

©2022 Regal Rexnord Corporation, All Rights Reserved. MC017097E



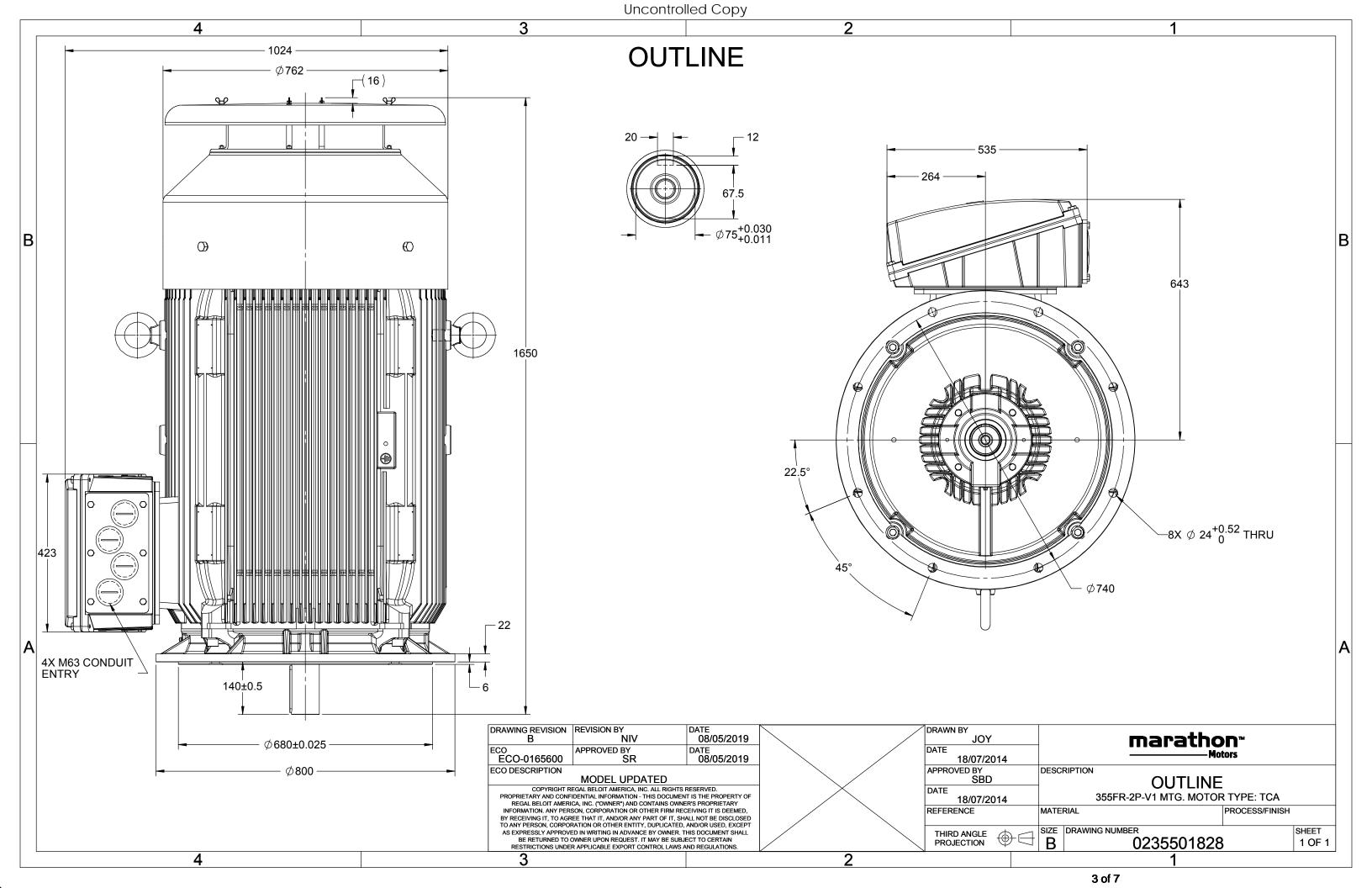
## Nameplate Specifications

Output HP	475 Hp	Output KW	355.0 kW		
Frequency	50 Hz	Voltage	400 V		
Current	527.3 A	Speed	2984 rpm		
Service Factor	1	Phase	3		
Efficiency	95.8 %	Power Factor	0.9		
Duty	S1	Insulation Class	F		
Frame	355L	Enclosure	Totally Enclosed Fan Cooled		
Thermal Protection	No Protection	Ambient Temperature	40 °C		
Drive End Bearing Size	6317	Opp Drive End Bearing Size	6317		
UL	No	CSA	No		
CE	Yes	IP Code	55		
Efficiency Class	IE3				

# **Technical Specifications**

Electrical Type	Squirrel Cage	Starting Method	Direct On Line
Poles	2	Rotation	Bi-Directional
Mounting	V1	Motor Orientation	Shaftdown
Drive End Bearing	С3	Opp Drive End Bearing	С3
Frame Material	Cast Iron	Shaft Type	Keyed
Overall Length	1647 mm	Frame Length	1010 mm
Shaft Diameter	75 mm	Shaft Extension	140 mm
Assembly/Box Mounting	Тор		
Connection Drawing	8442000085	Outline Drawing	0235501828

This is an uncontrolled document once printed or downloaded and is subject to change without notice. Date Created:12/01/2022



COPYRIGHT REGAL BELOIT AMERICA, INC. ALL RUSTING FRENCHED COPY PROPRIETARY AND CONFIDENTIAL INFORMATION - THIS DOCUMENT IS THE PROPERTY OF REGAL BELOIT AMERICA, INC. ("OWNER") AND CONTAINS OWNER'S PROPRIETARY INFORMATION. ANY PERSON, CORPORATION OR OTHER FIRM RECEIVING IT IS DEEMED, BY RECEIVING IT, TO AGREE THAT IT, AND/OR ANY PART OF IT, SHALL NOT BE DISCLOSED TO ANY PERSON, CORPORATION OR OTHER ENTITY, DUPLICATED, AND/OR USED, EXCEPT AS EXPRESSLY APPROVED IN WRITING IN ADVANCE BY OWNER. THIS DOCUMENT SHALL BE RETURNED TO OWNER UPON REQUEST. IT MAY BE SUBJECT TO CERTAIN RESTRICTIONS UNDER APPLICABLE EXPORT CONTROL LAWS AND REGULATIONS.

DRAWING REVISION	REVISION BY	DATE
Α	SN	13/01/2017
ECO	APPROVED BY	DATE
ECO-0116390	SBD	13/01/2017
ECO DESCRIPTION		

### **NEW DRAWING RELEASE**

GEOMENTRIC TOLERANCE									
	>0~6	±0.1							
LINEAR DIM	>6~30	±0.2							
	>30~120	±0.3							



# NOTES:

- 1.
- 2.
- PRESSURE-SENSITIVE ADHESIVE COATED PAPER ON THE BACK OF SELF-ADHESIVE. AT THE END OF YELLOW, WORDS, SYMBOLS, LETTERS ARE BLACK, BORDER IS BLACK. THE TOLERANCE OF THE LINEAR SIZE OF THE TOLERANCE WITHOUT THE TOLERANCE 3. BY THE TABLE.

8WD.442.2017







### Model No. TCA3551A1141GAC010

U	Δ/Υ	f	Р	Р	1	n	Т	IE	9	6 EFF a	t load	t	PF	at lo	ad	I <sub>A</sub> /I <sub>N</sub>	T <sub>A</sub> /T <sub>N</sub>	$T_K/T_N$
(V)	Conn	[Hz]	[kW]	[hp]	[A]	[RPM]	[Nm]	Class	5/4FL	FL	3/4FL	1/2FL	FL	3/4FL	1/2FL	[pu]	[pu]	[pu]
400	Δ	50	355	475	601.0	2987	1132.5	IE3	-	95.8	95.8	95	0.89	0.86	0.79	8.6	2.8	4

TCA TEFC Cast Iron 355L	
Cast Iron	
2551	
333L	
S1	
± 10%	
± 5%	
10%	
N	
1.0	
F	
-20 to +40	°C
80 [ Class B ]	K
1000	meter
NA	
NA	
NA	
NA	
minum Die cast	
nti-friction ball	
7 C3 / 6317 C3	
Regreasable	
N SRI-2 or Equivalent	t
	± 10% ± 5% 10% N 1.0 F -20 to +40 80 [ Class B ] 1000 NA NA

Degree of protection	IP 55	
Mounting type	IM V1	
Cooling method	IC 411	
Motor weight - approx.	2076	kg
Gross weight - approx.	2121	kg
Motor inertia	5.7956	kgm <sup>2</sup>
Load inertia	Customer to Provide	
Vibration level	2.8	mm/s
Noise level ( 1meter distance from me	otor) 90	dB(A)
No. of starts hot/cold/Equally spread	2/3/4	
Starting method	DOL	
Type of coupling	Direct	
LR withstand time (hot/cold)	12/25	S
Direction of rotation	Bi-directional	
Standard rotation	Clockwise form DE	
Paint shade	RAL 5014	
Accessories		
Accessory - 1	PTC 150°C	
Accessory - 2	-	
Accessory - 3	-	
Terminal box position	TOP	
Maximum cable size/conduit size	1R x 3C x 300mm²/4 x M63 x 1.5	
Auxiliary terminal box	NA	

 $\rm I_A/I_N$  - Locked Rotor Current / Rated Current

 $T_A/T_N$  - Locked Rotor Torque / Rated Torque

 $T_K/T_N$  - Breakdown Torque / Rated Torque

#### NOTE

All performance values at rated voltage and frequency.

All performance parameters are subjected to standard tolerance as per IEC 60034-1

 $\ensuremath{^{*}}$  Voltage, Frequency and combine variation are as per IEC60034-1

Technical data are subject to change. There may be discrepancies between calculated and name plate values.

Efficiency	Europe	China	India	Aus/Nz	Brazil	Global IEC
Standards	-	GB 18613-2012 Grade 2	-	-	-	IEC: 60034-30

REGAL

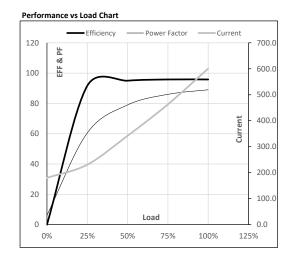




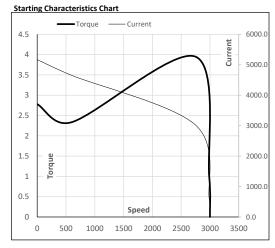
### Model No. TCA3551A1141GAC010

Enclosure	U	Δ/Υ	f	Р	Р	1	n	Т	Т	IE	Amb	Duty	Elevation	Inertia	Weight
	(V)	Conn	[Hz]	[kW]	[hp]	[A]	[RPM]	[kgm]	[Nm]	Class	[°C]		[m]	[kg-m <sup>2</sup> ]	[kg]
TEFC	400	Δ	50	355	475.0	601.0	2987	115.48	1132.50	IE3	40	S1	1000	5.7956	2076

Motor Load Da	ata						
Load Point		NL	1/4FL	1/2FL	3/4FL	FL	5/4FL
Current	Α	180.1	230.9	342.1	462.9	601.0	
Torque	Nm	0.0	282.2	565.0	848.4	1132.5	
Speed	r/min	3000	2997	2993	2990	2987	
Efficiency	%	0.0	91.6	95.0	95.8	95.8	
Power Factor	%	6.2	60.5	79.0	86.0	89.0	



#### Motor Speed Torque Data Load Point P-Up BD Rated NL Speed r/min 0 600 2748 2987 3000 A 5168.3 4651.5 3023.2 601.0 180.1 Current 2.8 2.3 4.0 Torque pu



NOTE Refer data sheet for applicable standard and tolerances on performance parameters

Issued By Issued Date

REGAL

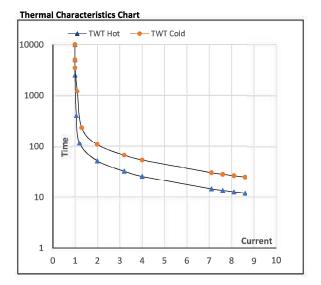




#### Model No. TCA3551A1141GAC010

Enclosure	U	Δ/Υ	f	Р	Р	ı	n	Т	Т	IE	Amb	Duty	Elevation	Inertia	Weight
	(V)	Conn	[Hz]	[kW]	[hp]	[A]	[rpm]	[kgm]	[Nm]	Class	[°C]		[m]	[kg-m <sup>2</sup> ]	[kg]
TEFC	400	Δ	50	355	475.0	601.0	2987	115.48	1132.50	IE3	40	S1	1000	5.7956	2076

#### Motor Speed Torque Data Load FL LR s 10000 43 23 20 12 TWT Hot 26 TWT Cold s 10000 107 75 54 50 45 25 Current 4 5 5.5 8.6 pu



**NOTE** Refer data sheet for applicable standard and tolerances on performance parameters

Issued By Issued Date

REGAL