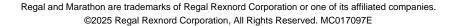
PRODUCT INFORMATION PACKET



Model No: TCA1103A3113GACD01 Catalog No: TCA1103A3113GACD01 TerraMAX® Cast Iron Motor, 150 HP, 3 Ph, 50 Hz, 415 V, 315L Frame









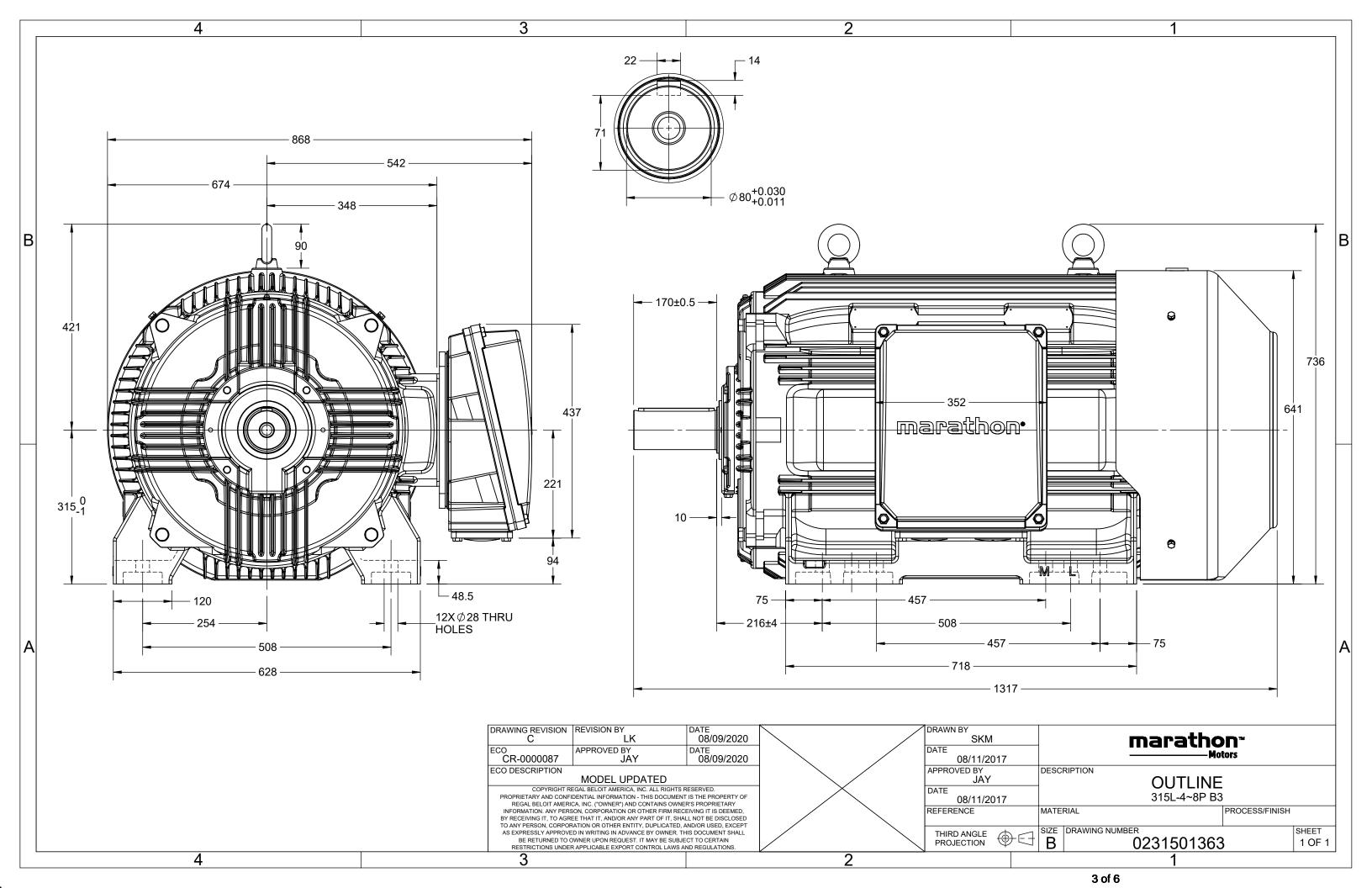
Nameplate Specifications

Phase	3	Output HP	150 Hp		
Output KW	110.0 kW	Voltage	415 V		
Speed	991 r/min	Service Factor	1		
Frame	315L	Enclosure	Totally Enclosed Fan Cooled		
Thermal Protection	No Protection	Efficiency	95.1 %		
Ambient Temperature	50 °C	Frequency	50 Hz		
Current	198.7 A	Power Factor	0.81		
Duty	S1	Insulation Class	F		
Drive End Bearing Size	6319	Opp Drive End Bearing Size	6319		
UL	No	CSA	No		
CE	Yes	IP Code	55		
Number of Speeds	1	Efficiency Class	IE3		

Technical Specifications

Electrical Type	Squirrel Cage	Starting Method	Direct On Line
Poles	6	Rotation	Bi-Directional
Mounting	В3	Motor Orientation	Horizontal
Drive End Bearing	С3	Opp Drive End Bearing	С3
Frame Material	Cast Iron	Shaft Type	Keyed
Overall Length	1317 mm	Frame Length	840 mm
Shaft Diameter	80 mm	Shaft Extension	170 mm
Assembly/Box Mounting	R Side		
Connection Drawing	8442000085	Outline Drawing	0231501363

This is an uncontrolled document once printed or downloaded and is subject to change without notice. Date Created:04/22/2025



COPYRIGHT REGAL BELOIT AMERICA, INC. ALL RUSTING FRENCHED COPY PROPRIETARY AND CONFIDENTIAL INFORMATION - THIS DOCUMENT IS THE PROPERTY OF REGAL BELOIT AMERICA, INC. ("OWNER") AND CONTAINS OWNER'S PROPRIETARY INFORMATION. ANY PERSON, CORPORATION OR OTHER FIRM RECEIVING IT IS DEEMED, BY RECEIVING IT, TO AGREE THAT IT, AND/OR ANY PART OF IT, SHALL NOT BE DISCLOSED TO ANY PERSON, CORPORATION OR OTHER ENTITY, DUPLICATED, AND/OR USED, EXCEPT AS EXPRESSLY APPROVED IN WRITING IN ADVANCE BY OWNER. THIS DOCUMENT SHALL BE RETURNED TO OWNER UPON REQUEST. IT MAY BE SUBJECT TO CERTAIN RESTRICTIONS UNDER APPLICABLE EXPORT CONTROL LAWS AND REGULATIONS.

DRAWING REVISION	REVISION BY	DATE
Α	SN	13/01/2017
ECO	APPROVED BY	DATE
ECO-0116390	SBD	13/01/2017
ECO DESCRIPTION		

NEW DRAWING RELEASE

GEOMENTRIC TOLERANCE									
	>0~6	±0.1							
LINEAR DIM	>6~30	±0.2							
	>30~120	±0.3							



NOTES:

- 1.
- 2.
- PRESSURE-SENSITIVE ADHESIVE COATED PAPER ON THE BACK OF SELF-ADHESIVE. AT THE END OF YELLOW, WORDS, SYMBOLS, LETTERS ARE BLACK, BORDER IS BLACK. THE TOLERANCE OF THE LINEAR SIZE OF THE TOLERANCE WITHOUT THE TOLERANCE 3. BY THE TABLE.

8WD.442.2017



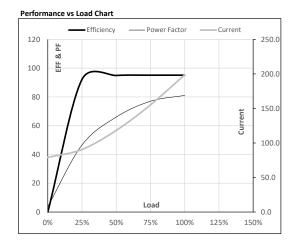




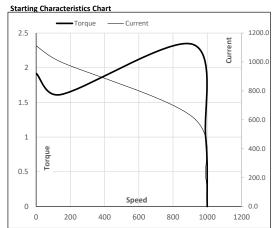
Model No. TCA1103A3113GACD01

Enclosure	U	Δ/Υ	f	Р	Р	1	n	Т	Т	IE	Amb	Duty	Elevation	Inertia	Weight
	(V)	Conn	[Hz]	[kW]	[hp]	[A]	[RPM]	[kgm]	[Nm]	Class	[°C]		[m]	[kg-m ²]	[kg]
TEFC	415	Δ	50	110	150.0	198.7	991	109.98	1078.55	IE3	50	S1	1000	4.7728	1012

Load Point		NL	1/4FL	1/2FL	3/4FL	FL	5/4FL
Current	Α	79.1	90.6	118.2	155.1	198.7	
Torque	Nm	0.0	267.7	536.6	806.8	1078.6	
Speed	r/min	1000	998	996	993	991	
Efficiency	%	0.0	92.2	94.9	95.1	95.1	
Power Factor	%	3.8	46.6	66.0	77.0	81.0	



Motor Speed Torque Data LR P-Up BD Rated NL Load Point 0 143 912 991 1000 r/min Speed A 1112.5 1001.3 Current 621.8 198.7 79.1 Torque pu



NOTE Refer data sheet for applicable standard and tolerances on performance parameters

Issued By Issued Date

REGAL

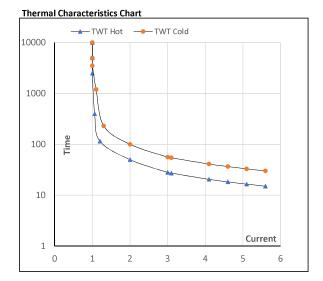




Model No. TCA1103A3113GACD01

Enclosure	U	Δ/Υ	f	Р	Р	ı	n	Т	Т	ΙE	Amb	Duty	Elevation	Inertia	Weight
	(V)	Conn	[Hz]	[kW]	[hp]	[A]	[rpm]	[kgm]	[Nm]	Class	[°C]		[m]	[kg-m²]	[kg]
TEFC	415	Δ	50	110	150	198.7	991	109.90	1078.55	IE3	50	S1	1000	4.7728	1012

Motor Speed Torque Data LR Load FL s 10000 15 TWT Hot TWT Cold s 10000 100 56 42 34 31 30 Current 1 3 5 5.5 5.6 pu



NOTE Refer data sheet for applicable standard and tolerances on performance parameters

Issued By Issued Date

REGAL