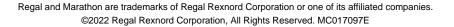
PRODUCT INFORMATION PACKET



Model No: SCA2803A1121GAA001 Catalog No: SCA2803A1121GAA001

TerraMAX® Cast Iron Motor, 375 HP, 3 Ph, 50 Hz, 400 V, 1000 RPM, 355L Frame, TEFC









Nameplate Specifications

Output HP	95 % S1 355L ction No Protection	Output KW	280.0 kW
Frequency	50 Hz	Voltage	400 V
Current	489.0 A	Speed	990 rpm
Service Factor	1	Phase	3
Efficiency	95 %	Power Factor	0.87
Duty	S1	Insulation Class	F
Frame	355L	Enclosure	Totally Enclosed Fan Cooled
Thermal Protection	No Protection	Ambient Temperature	40 °C
Drive End Bearing Size	6322	Opp Drive End Bearing Size	6322
UL	No	CSA	No
CE	Yes	IP Code	55
Number of Speeds	1	Efficiency Class	IE2

Technical Specifications

Electrical Type	Squirrel Cage	Starting Method	Direct On Line
Poles	6	Rotation	Bi-Directional
Mounting	B5	Motor Orientation	Horizontal
Drive End Bearing	С3	Opp Drive End Bearing	С3
Frame Material	Cast Iron	Shaft Type	Keyed
Overall Length	1542 mm	Frame Length	1010 mm
Shaft Diameter	95 mm	Shaft Extension	170 mm
Assembly/Box Mounting	Тор		
Connection Drawing	8442000085	Outline Drawing	0235501831

This is an uncontrolled document once printed or downloaded and is subject to change without notice. Date Created:12/01/2022

COPYRIGHT REGAL BELOIT AMERICA, INC. ALL RUSTING FRENCHED COPY PROPRIETARY AND CONFIDENTIAL INFORMATION - THIS DOCUMENT IS THE PROPERTY OF REGAL BELOIT AMERICA, INC. ("OWNER") AND CONTAINS OWNER'S PROPRIETARY INFORMATION. ANY PERSON, CORPORATION OR OTHER FIRM RECEIVING IT IS DEEMED, BY RECEIVING IT, TO AGREE THAT IT, AND/OR ANY PART OF IT, SHALL NOT BE DISCLOSED TO ANY PERSON, CORPORATION OR OTHER ENTITY, DUPLICATED, AND/OR USED, EXCEPT AS EXPRESSLY APPROVED IN WRITING IN ADVANCE BY OWNER. THIS DOCUMENT SHALL BE RETURNED TO OWNER UPON REQUEST. IT MAY BE SUBJECT TO CERTAIN RESTRICTIONS UNDER APPLICABLE EXPORT CONTROL LAWS AND REGULATIONS.

DRAWING REVISION	REVISION BY	DATE
Α	SN	13/01/2017
ECO	APPROVED BY	DATE
ECO-0116390	SBD	13/01/2017
ECO DESCRIPTION		

NEW DRAWING RELEASE

GEOM	GEOMENTRIC TOLERANCE										
	>0~6	±0.1									
LINEAR DIM	>6~30	±0.2									
	>30~120	±0.3									



NOTES:

- 1.
- 2.
- PRESSURE-SENSITIVE ADHESIVE COATED PAPER ON THE BACK OF SELF-ADHESIVE. AT THE END OF YELLOW, WORDS, SYMBOLS, LETTERS ARE BLACK, BORDER IS BLACK. THE TOLERANCE OF THE LINEAR SIZE OF THE TOLERANCE WITHOUT THE TOLERANCE 3. BY THE TABLE.

8WD.442.2017







Model No. SCA2803A1121GAA001

U	Δ/Υ	f	Р	Р	1	n	Т	IE	9	% EFF a	it load	ł	PF	at lo	ad	I _A /I _N	T _A /T _N	T_K/T_N
(V)	Conn	[Hz]	[kW]	[hp]	[A]	[RPM]	[Nm]	Class	5/4FL	FL	3/4FL	1/2FL	FL	3/4FL	1/2FL	[pu]	[pu]	[pu]
400	Δ	50	280	375	489.0	990	2696.54	IE2	-	95	95	95.6	0.87	0.84	0.77	6.1	2.0	2.4

Motor type	SCA	
Enclosure	TEFC	
Frame Material	Cast Iron	
Frame size	355L	
Duty	S1	
Voltage variation *	± 10%	
Frequency variation *	± 5%	
Combined variation *	10%	
Design	N	
Service factor	1.0	
Insulation class	F	
Ambient temperature	-20 to +40	°C
Temperature rise (by resistan	ce) 80 [Class B]	K
Altitude above sea level	1000	meter
Hazardous area classification	NA	
Zone classification	NA	
Gas group	NA	
Temperature class	NA	
Rotor type	Aluminum Die cast	
Bearing type	Anti-friction ball	
DE / NDE bearing	6322 C3 / 6322 C3	
Lubrication method	Regreasable	
Type of grease	CHEVRON SRI-2 or Equivalent	

Degree of protection	IP 55	
Mounting type	IM B5	
Cooling method	IC 411	
Motor weight - approx.	1948	kg
Gross weight - approx.	1993	kg
Motor inertia	12.7166	kgm²
Load inertia	Customer to Provide	
Vibration level	2.8	mm/s
Noise level (1meter distance from mo	otor) 70	dB(A)
No. of starts hot/cold/Equally spread	2/3/4	
Starting method	DOL	
Type of coupling	Direct	
LR withstand time (hot/cold)	30/15	S
Direction of rotation	Bi-directional	
Standard rotation	Clockwise form DE	
Paint shade	RAL 5014	
Accessories		
Accessory - 1	PTC 150°C	
Accessory - 2	-	
Accessory - 3	-	
Terminal box position	TOP	
Maximum cable size/conduit size	1R x 3C x 300mm ² /4 x M63 x 1.5	
Auxiliary terminal box	Available on Request	

 I_A/I_N - Locked Rotor Current / Rated Current T_A/T_N - Locked Rotor Torque / Rated Torque

T_K/T_N - Breakdown Torque / Rated Torque

NOTE

All performance values at rated voltage and frequency.

All performance parameters are subjected to standard tolerance as per IEC 60034-1

Technical data are subject to change. There may be discrepancies between calculated and name plate values.

	,					
Efficiency	Europe	China	India	Aus/Nz	Brazil	Global IEC
Standards	IEC: 60034-30	-	-	AS/NZ 1359:5:2004	-	IEC: 60034-30

REGAL

^{*} Voltage, Frequency and combine variation are as per IEC60034-1

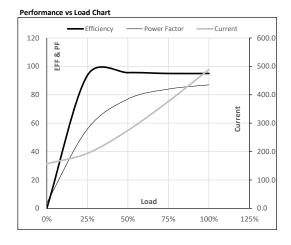




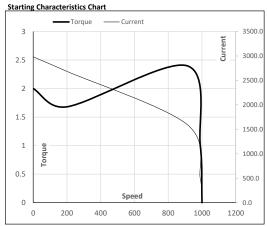
Model No. SCA2803A1121GAA001

Enclosure	U	Δ/Υ	f	Р	Р	I	n	T	T	IE	Amb	Duty	Elevation	Inertia	Weight
	(V)	Conn	[Hz]	[kW]	[hp]	[A]	[RPM]	[kgm]	[Nm]	Class	[°C]		[m]	[kg-m ²]	[kg]
TEFC	400	Δ	50	280	375	489.0	990	274.97	2696.54	IE2	40	S1	1000	12.7166	1948

Motor Load Data	a						
Load Point		NL	1/4FL	1/2FL	3/4FL	FL	5/4FL
Current	Α	157.1	193.5	274.3	376.4	489.0	
Torque	Nm	0.0	669.2	1341.5	2017.1	2696.5	
Speed	r/min	1000	998	995	993	990	
Efficiency	%	0.0	93.6	95.6	95.0	95.0	
Power Factor	%	3.9	55.8	77.0	84.0	87.0	



Motor Speed T	orque Data						
Load Point		LR	P-Up	BD	Rated	NL	
Speed	r/min	0	200	911	990	1000	
Current	Α	2982.8	2684.5	1601.7	489.0	157.1	
Torque	pu	2.0	1.7	2.4	1	0	



NOTE Refer data sheet for applicable standard and tolerances on performance parameters

Issued By Issued Date

REGAL

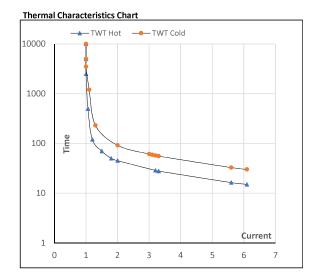




Model No. SCA2803A1121GAA001

Enclosure	U	Δ/Υ	f	Р	Р	ı	n	Т	Т	IE	Amb	Duty	Elevation	Inertia	Weight
	(V)	Conn	[Hz]	[kW]	[hp]	[A]	[rpm]	[kgm]	[Nm]	Class	[°C]		[m]	[kg-m ²]	[kg]
TEFC	400	Δ	50	280	375	489.0	990	274.97	2696.54	IE2	40	S1	1000	12.7166	1948

Motor Speed Torque Data								
Load		FL	l ₁	l ₂	l ₃	I ₄	I ₅	LR
TWT Hot	s	10000	45	36	26	23	20	15
TWT Cold	s	10000	59	58	50	45	40	30
Current	pu	1	2	3	4	5	5.5	6.1



NOTE Refer data sheet for applicable standard and tolerances on performance parameters

Issued By Issued Date

REGAL