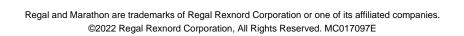
# PRODUCT INFORMATION PACKET



Model No: SCA0904A3113GAAD01 Catalog No: SCA0904A3113GAAD01

TerraMAX® Cast Iron Motor, 120 HP, 3 Ph, 50 Hz, 415 V, 750 RPM, 315L Frame, TEFC







Product Information Packet: Model No: SCA0904A3113GAAD01, Catalog No:SCA0904A3113GAAD01 TerraMAX® Cast Iron Motor, 120 HP, 3 Ph, 50 Hz, 415 V, 750 RPM, 315L Frame, TEFC



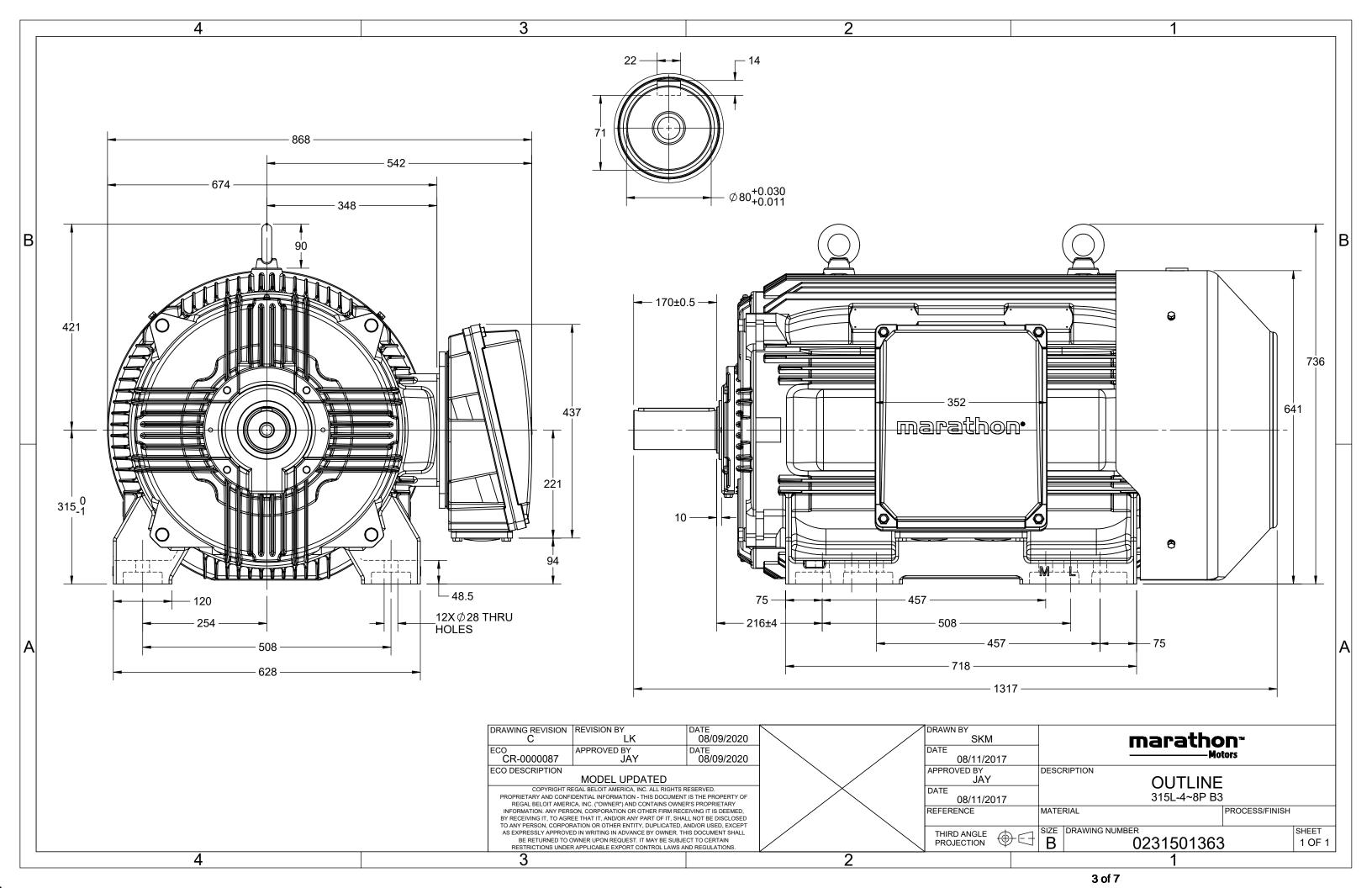
# Nameplate Specifications

Output HP	120 Hp	Output KW	90.0 kW
Frequency	50 Hz	Voltage	415 V
Current	187.9 A	Speed	743 rpm
Service Factor	1	Phase	3
Efficiency	91.9 %	Power Factor	0.725
Duty	<b>S1</b>	Insulation Class	F
Frame	315L	Enclosure	Totally Enclosed Fan Cooled
Thermal Protection	No Protection	Ambient Temperature	50 °C
Drive End Bearing Size	6319	Opp Drive End Bearing Size	6319
UL	No	CSA	No
CE	Yes	IP Code	55
Number of Speeds	1	Efficiency Class	IE2

## **Technical Specifications**

Electrical Type	Squirrel Cage	Starting Method	Direct On Line
Poles	8	Rotation	Bi-Directional
Mounting	В3	Motor Orientation	Horizontal
Drive End Bearing	СЗ	Opp Drive End Bearing	СЗ
Frame Material	Cast Iron	Shaft Type	Keyed
Overall Length	1317 mm	Frame Length	840 mm
Shaft Diameter	80 mm	Shaft Extension	170 mm
Assembly/Box Mounting	RHS		
Outline Drawing	0231501363	Connection Drawing	8442000085

This is an uncontrolled document once printed or downloaded and is subject to change without notice. Date Created:12/02/2022



COPYRIGHT REGAL BELOIT AMERICA, INC. ALL RUSTING FRENCHED COPY PROPRIETARY AND CONFIDENTIAL INFORMATION - THIS DOCUMENT IS THE PROPERTY OF REGAL BELOIT AMERICA, INC. ("OWNER") AND CONTAINS OWNER'S PROPRIETARY INFORMATION. ANY PERSON, CORPORATION OR OTHER FIRM RECEIVING IT IS DEEMED, BY RECEIVING IT, TO AGREE THAT IT, AND/OR ANY PART OF IT, SHALL NOT BE DISCLOSED TO ANY PERSON, CORPORATION OR OTHER ENTITY, DUPLICATED, AND/OR USED, EXCEPT AS EXPRESSLY APPROVED IN WRITING IN ADVANCE BY OWNER. THIS DOCUMENT SHALL BE RETURNED TO OWNER UPON REQUEST. IT MAY BE SUBJECT TO CERTAIN RESTRICTIONS UNDER APPLICABLE EXPORT CONTROL LAWS AND REGULATIONS.

DRAWING REVISION	REVISION BY	DATE
Α	SN	13/01/2017
ECO	APPROVED BY	DATE
ECO-0116390	SBD	13/01/2017
ECO DESCRIPTION		

### **NEW DRAWING RELEASE**

GEOMENTRIC TOLERANCE						
	>0~6	±0.1				
LINEAR DIM	>6~30	±0.2				
	>30~120	±0.3				



### NOTES:

- 1.
- 2.
- PRESSURE-SENSITIVE ADHESIVE COATED PAPER ON THE BACK OF SELF-ADHESIVE. AT THE END OF YELLOW, WORDS, SYMBOLS, LETTERS ARE BLACK, BORDER IS BLACK. THE TOLERANCE OF THE LINEAR SIZE OF THE TOLERANCE WITHOUT THE TOLERANCE 3. BY THE TABLE.

8WD.442.2017







U	Δ/Υ	f	Р	P	1	n	Т	ΙE	9	6 EFF a	t load	t	PF	at lo	ad	I <sub>A</sub> /I <sub>N</sub>	T <sub>A</sub> /T <sub>N</sub>	T <sub>K</sub> /T <sub>N</sub>
(V)	Conn	[Hz]	[kW]	[hp]	[A]	[RPM]	[Nm]	Class	5/4FL	FL	3/4FL	1/2FL	FL	3/4FL	1/2FL	[pu]	[pu]	[pu]
415	Δ	50	90	120	186.9	743	1151.27	IE2	-	91.9	91.9	92.3	0.73	0.67	0.54	4.5	2.0	2.1

Motor type	SCA	
Enclosure	TEFC	
Frame Material	Cast Iron	
Frame size	315L	
Duty	S1	
Voltage variation *	± 10%	
Frequency variation *	± 5%	
Combined variation *	10%	
Design	N	
Service factor	1.0	
Insulation class	F	
Ambient temperature	-20 to +50	°C
Temperature rise (by resistance	e) 70 [ Class B ]	K
Altitude above sea level	1000	meter
Hazardous area classification	NA	
Zone classification	NA	
Gas group	NA	
Temperature class	NA	
Rotor type	Aluminum Die cast	
Bearing type	Anti-friction ball	
DE / NDE bearing	6319 C3 / 6319 C3	
Lubrication method	Regreaseable	
Type of grease	Shell Gadus S5 V100 or Equivalent	

Degree of protection	IP 55	
Mounting type	IM B3	
Cooling method	IC 411	
Motor weight - approx.	1045	kg
Gross weight - approx.	1090	kg
Motor inertia	5.6618	kgm <sup>2</sup>
Load inertia	Customer to Provide	
Vibration level	2.8	mm/s
Noise level ( 1meter distance from mo	otor) 64	dB(A)
No. of starts hot/cold/Equally spread	2/3/4	
Starting method	DOL	
Type of coupling	Direct	
LR withstand time (hot/cold)	15/30	S
Direction of rotation	Bi-directional	
Standard rotation	Clockwise form DE	
Paint shade	RAL 5014	
Accessories		
Accessory - 1	-	
Accessory - 2	-	
Accessory - 3	-	
Terminal box position	RHS	
Maximum cable size/conduit size	1R x 3C x 240mm <sup>2</sup> /2 x M63 x 1.5	
Auxiliary terminal box	Available on Request	

 $I_A/I_N$  - Locked Rotor Current / Rated Current

 $T_A/T_N$  - Locked Rotor Torque / Rated Torque

 $T_K/T_N$  - Breakdown Torque / Rated Torque

### NOTE

All performance values at rated voltage and frequency.

All performance parameters are subjected to standard tolerance as per IEC 60034-1

Technical data are subject to change. There may be discrepancies between calculated and name plate values.

Efficiency	Europe	China	India	Aus/Nz	Brazil	Global IEC
Standards	-	-	IS 12615 : 2018	-	-	-

REGAL

<sup>\*</sup> Voltage, Frequency and combine variation are as per IEC60034-1

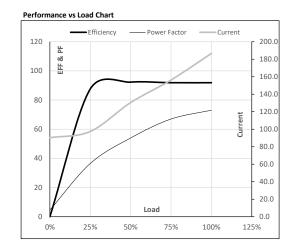




### Model No. SCA0904A3113GAAD01

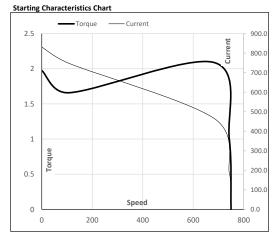
Enclosure	U	Δ/Υ	f	Р	Р	1	n	T	T	IE	Amb	Duty	Elevation	Inertia	Weight
	(V)	Conn	[Hz]	[kW]	[hp]	[A]	[RPM]	[kgm]	[Nm]	Class	[°C]		[m]	[kg-m <sup>2</sup> ]	[kg]
TEFC	415	Δ	50	90	120	186.6	743	117.40	1151.27	IE2	50	S1	1000	5.6618	1045
														5.5525	

Motor Load Dat	ta						
Load Point		NL	1/4FL	1/2FL	3/4FL	FL	5/4FL
Current	Α	90.3	97.5	130.5	156.2	186.6	
Torque	Nm	0.0	285.8	572.8	861.2	1151.3	
Speed	r/min	750	748	747	745	743	
Efficiency	%	0.0	87.6	92.3	91.9	91.9	
Power Factor	%	4.6	36.5	54.0	67.0	73.0	



#### Motor Speed Torque Data

Load Point		LR	P-Up	BD	Rated	NL	
Speed	r/min	0	107	684	743	750	
Current	Α	831.4	748.2	465.2	186.6	90.3	
Torque	pu	2.0	1.7	2.1	1	0	



NOTE Refer data sheet for applicable standard and tolerances on performance parameters

Issued By Issued Date

REGAL

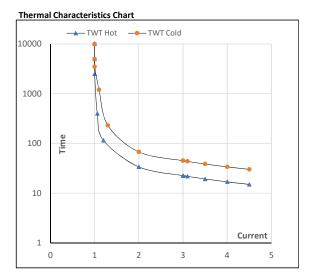




### Model No. SCA0904A3113GAAD01

Enclosure	U	Δ/Υ	f	Р	Р	ı	n	Т	Т	IE	Amb	Duty	Elevation	Inertia	Weight
	(V)	Conn	[Hz]	[kW]	[hp]	[A]	[rpm]	[kgm]	[Nm]	Class	[°C]		[m]	[kg-m <sup>2</sup> ]	[kg]
TEFC	415	Δ	50	90	120	186.6	743	117.40	1151.27	IE2	50	S1	1000	5.6618	1045

Motor Speed Torque Data											
Load		FL	l <sub>1</sub>	l <sub>2</sub>	l <sub>3</sub>	$I_4$	I <sub>5</sub>	LR			
TWT Hot	S	10000	34	25	23	19	17	15			
TWT Cold	S	10000	68	55	45	39	34	30			
Current	pu	1	2	2.5	3	3.5	4	4.5			



**NOTE** Refer data sheet for applicable standard and tolerances on performance parameters

Issued By Issued Date

REGAL